

DF-HDMI-4K

HDMI 2.0 Audio De-Embedder

User Manual



Ver.1

Thank you for purchasing this product

For optimum performance and safety, please read these instructions carefully before connecting, operating or adjusting this product. Please keep this manual for future reference.

Surge protection device recommended

This product contains sensitive electrical components that may be damaged by electrical spikes, surges, electric shock, lightning strikes, etc. Use of surge protection systems is highly recommended in order to protect and extend the life of your equipment.

Table of Contents

1.	Introduction	2
2.	Features	2
3.	Package Contents	3
4.	Specifications	3
5.	Operation Controls and Functions	5
,	Composition Diagrams	-

1. Introduction

The HDMI HDMI 2.0 Audio De-Embedder could extract audio signals from any HDMI compliant source to digital optical or analog stereo L/R audio outputs. Further, both input and output HDMI support video resolution up to 4K2K@50/60Hz (YUV444). It supports 10bits HDR (High Dynamic Range) pass through and HDMI high resolution digital audio formats bypass, LPCM 2CH, Dolby TrueHD, Dolby Digital Plus, Dolby Atmos and DTS-HD Master Audio, audio sampling rate up to 192 kHz. HDCP2.2and CEC bypass are supported.

2. Features

- HDMI 2.0b (18Gbps), HDCP 2.2 and DVI compliant
- ♦ Video resolutions up to 4K2K@50/60Hz (YUV444)
- Extracts HDMI audio to multi-channel optical (SPDIF) or L/R analog audio
- Optical audio supports LPCM 2CH, Dobly Digital 2/5.1CH, DTS 2/5.1CH
- Supports HDMI High Bit Rats(HBR) audio pass through
- ♦ Audio sample rates up to 192kHz
- 10bits HDR (High Dynamic Range) pass through
- ♦ Supports CEC bypass

3. Package Contents

- ♦ 1 x HDMI 18Gbps Audio Extractor
- ♦ 1 x 5V/1A Power Adaptor
- ♦ 1 x User Manual

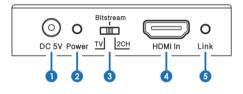
4. Specifications

Technical		
HDCP Compliance	HDCP2.2and HDCP 1.4	
Video Bandwidth	18Gbps	
Video Resolutions	Up to 4K2K@50/60Hz(YUV4:4:4), 4K2K@30Hz,1080P@120Hz, and 1080P3D@60Hz	
Color Space	RGB, YCbCr 4:4:4, YCbCr 4:2:2	
Color Depth	1O-bit, 12-bit	
HDMI Audio Formats (Pass-through)	LPCM 2/5.1/7.1 CH, Dolby Digital, DTS5.1, Dolby Digital+, Dolby TrueHD, DTS-HD Master Audio, Dolby Atmos, DTS:X	
Optical Audio Formats	LPCM 2CH, LPCM 5.1, Dolby Digital 2/5.1 CH, DTS 2/5.1 CH	
L/R Audio Formats	Analog Stereo 2CH	
ESD Protection	Human body model — ±8kV (air-gap discharge) & +4kV (contact discharge)	

Connections		
Inputs	1x HDMI TypeA[19-pin female]	
Outputs	IxHDMI Type A[19-pin female] 1x L/RAudio Out [3.5mm Stereo Mini-jack] 1x Optical Out[S/PDIF]	
Mechanical		
Housing	Metal Enclosure	
Color	Black	
Dimensions	73.5mm [W] x60.7mm [D] x17mm [H]	
Weight	130g	
Power Supply	Input: AC100- 240V 50/60 Hz Output: DC5V/1A(US/EU standards, CE/FCC/UL	
Power Consumption	1W(Max)	
Operation Temperature	32-104°F/0-40°C	
Storage temperature	-4- 140°F/-20-60°C	
Relative Humidity	20 - 90% RH (no condensation)	

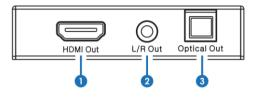
5. Operation Controls and Functions

5.1 Front Panel



- DC5V: Connect 5V/1A adaptor to AC wall outlet for power supply.
- Power LED: System power indicator.
- 3 TV/Bit Stream / 2CH: This allows users to select audio format according to TV, Bit Stream or LPCM 2CH.
- 4 HDMI In: Connect this to HDMI source devices such as Blu-ray or PS4 player.
 - 5 Link LED: The LED will illuminate when detected HDMI input signal.

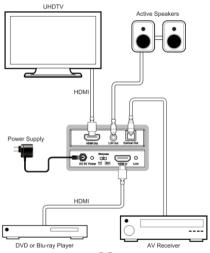
5.2 Rear Panel



- ① HDMI Out: Connect to HDMI display devices such as TV/ Projector.
 - 2 L/R Out: Connect to audio amplifier or TV L/R audio input port.
 - ③ Optical Out: Connect to audio amplifier optical audio input port.

HDMI and the HDMI Logo are either trademarks or registered trademarks of HDMI Licensing, LLC in the United States and/or other countries.

6. Connection Diagram



7 /7